YumUniverseWHALE STUFFIE PATTERN



For step-by-step instructions and photos visit: yumuniverse.com/whale-stuffie-pattern

This pattern is free for personal use and gifting only. Please share photos of your creations with us on:

YU Facebook

YU Twitter

YU Instagram

#WhaleStuffie #YUWhaleStuffie #YumUniverse

The stuffie in the photo uses naturally dyed 100% cotton fabric. For a DIY tutorial visit: yumuniverse.com/natural-dye-fabric

Please share photos of your naturally dyed fabrics with us on:

YU Facebook

YU Twitter

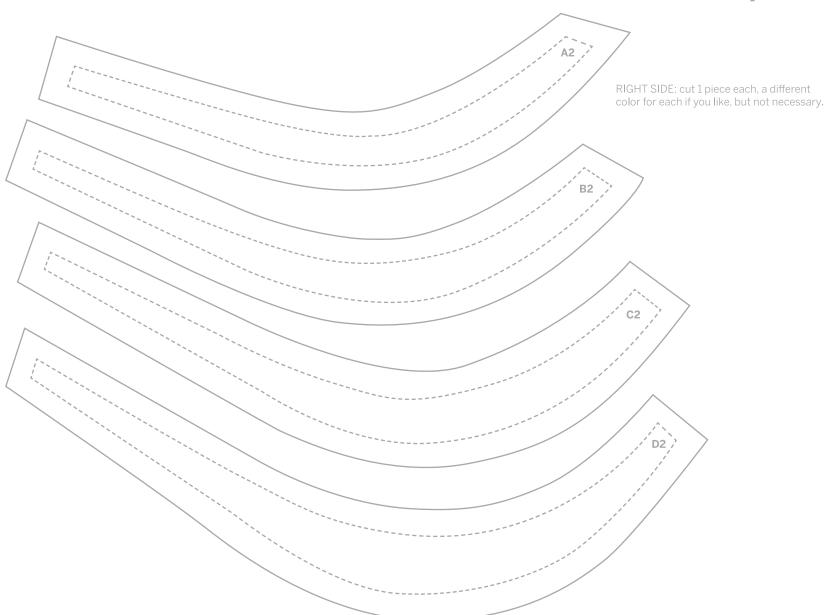
YU Instagram

#NaturalDye #YUNaturalDye #YumUniverse

Whale Stuffie Pattern Belly Left NICKEL: actual size for reference LEFT SIDE: cut 1 piece each, a different color for each if you like, but not necessary.

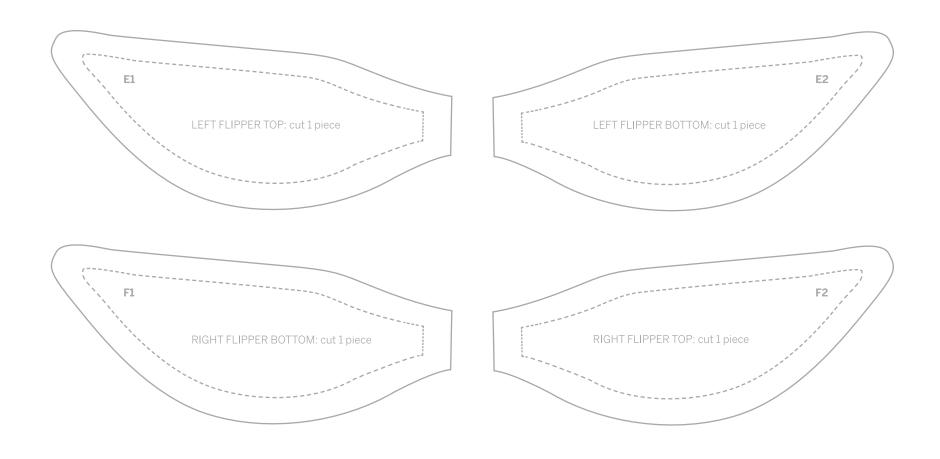
Whale Stuffie Pattern Belly Right





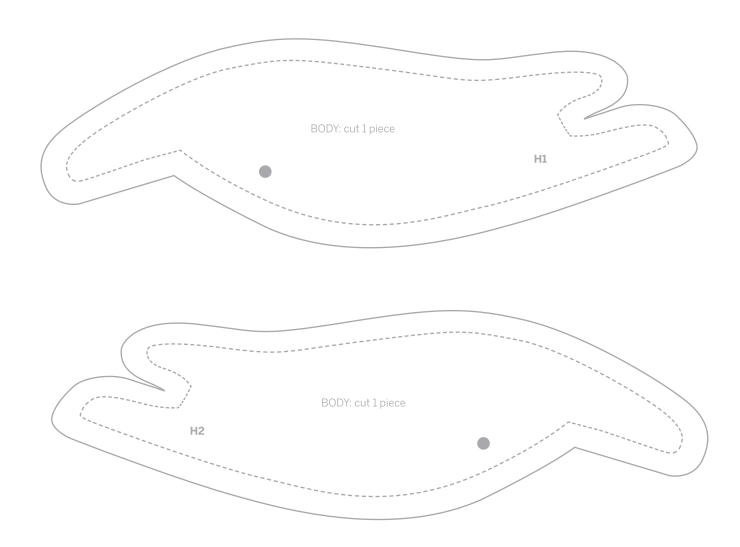
Flippers





Body





Body



